Important

Use 2021/22 school performance data with caution

Following the COVID-19 pandemic, most exams, tests and assessments resumed in academic year 2021/22.

Pupils included in the 2021/22 KS2 and KS4 school performance data may have experienced varying levels of disruption to their schooling due to the pandemic.

We do not recommend making direct comparisons with data from previous years or between schools or colleges.

The KS2/KS4 school data should be used with caution. It reflects a school's results in 2021/22 but cannot provide information about the factors which may have influenced these results. Comparisons with local and national averages should be made cautiously to put an individual school's results into context.

For KS4 specifically:

- Several changes were made to exams and grading. These include advanced notice of exam topics and GCSE, AS and A level grading being based around a midpoint between 2021 and pre-pandemic outcomes.
- Changes were also made to the way school and college performance measures were calculated. Results achieved between January 2020 and August 2021 by pupils included in this year's measures are not included in the calculations.

For a full explanation of all the factors affecting these results please see the

KS4 2021/22 technical guide

. Further information on school and college accountability for 2021/22 can be found

here

User research volunteers needed

The ASP team are currently looking at reviewing the Analyse School Performance (ASP) and we need your help in doing this - particularly people based in schools.

You can help us shape the future of the service and give us a better understanding of how the system is used, identifying any areas that can be improved.

We would like to talk with you in a user research capacity - please contact christopher.wood@education.gov.uk to arrange a confidential user research session.

Broadhempston Village Primary School (URN: 147493)

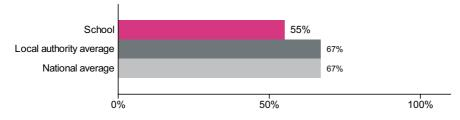
This is a new academy which opened on 1 October 2019. Go to <u>Broadhempston Village Primary School</u> for the previous record.

Key stage 1

This is provisional data for 2021/22.

Percentage achieving the expected standard or higher in reading

Number of pupils = 11



Percentage achieving the expected standard or higher in reading

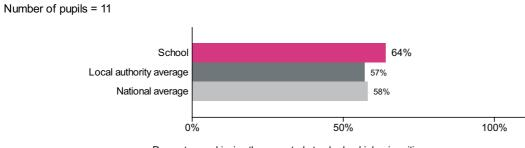
Percentage achieving greater depth in reading

Number of pupils = 11



Percentage achieving greater depth in reading

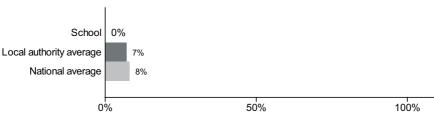
Percentage achieving the expected standard or higher in writing

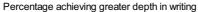


Percentage achieving the expected standard or higher in writing

Percentage achieving greater depth in writing

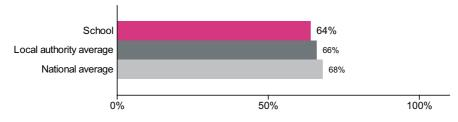
Number of pupils = 11





Percentage achieving the expected standard or higher in maths

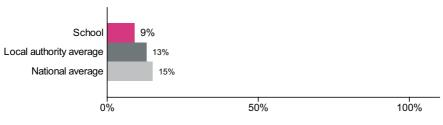
Number of pupils = 11



Percentage achieving the expected standard or higher in maths

Percentage achieving greater depth in maths

Number of pupils = 11



Percentage achieving greater depth in maths